

## **Oyster Farming**



#### استثمر في عُمان Invest OMAN

# 

- 👙 100% Ownership
- **30 Years Tax Exemption**
- 🔊 No minimum capital
- Long Usufruct agreement

- Up to 10 Years Investor Residency
- 4th globally in quality of life index
  - Market Access

 $\bigcirc$ 

Free Trade Agreements with: USA, Singapore, South Korea & European Union





### Moody's Bal Stable outlook

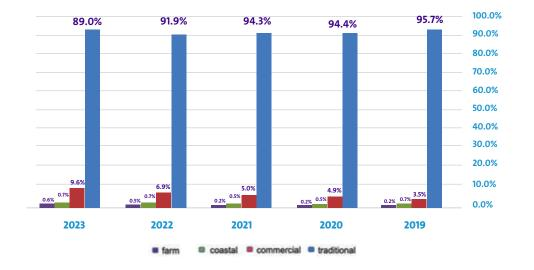
#### STANDARD & POOR'S BBB-Stable

FitchRatings BB+ Stable outlook





### **Sector Overview**



#### **Overview of Fishing sector in Oman**

The total fish catch of the Sultanate in 2023 is estimated at about 793 thousand tons, up by 6.1% from 2022, with a total value of about 531 million OMR.

Traditional fishing contributed around 89% of this production, with quantities of solids amounting to approximately 707 thousand tons, at a value of 439 million OMR.

The commercial production quantities of solids are 76 thousand tons, representing a contribution rate of 10% of the total production through 15 solid ships using long lines and nets.

Coastal fishing contributed about 0.7%, with catches estimated at 5.6 thousand tons.

### **Market Attractiveness**

#### **Global Market CAGR 5.32%**

CAGR (2024-2029) in the Fish & Seafood market US\$473.70m The Fish & Seafood market size value in 2024

#### **Governments and players involvement:**

Active governments in oyster market



Key Global Oyster Market Players





Chatham Shellfish Company





# **Overview Opportunity**

#### Description

Establishment and operation of oyster farming in Masiarh with production level 1000 tons/year.

#### **Rationale**

Oman exports most of it's Fish to, UAE, Thailand and Bangladesh.

CAGR expected to grow in 2024- 2029 by 5.32%

According to the Ministry of Agriculture, Fisheries and Water Resources, farmed fish production has surged to 5,117 tonnes – valued at RO15.1mn – this year till August 2024.

The Food and Agriculture Organization of the United Nations "FAO" confirmed that the Sultanate of Oman has identified fish farming as one of the main pillars for diversifying its national economy.

#### **Types**

HS code030711 Oysters, even in shell

**Key indicators** 

**Project Capacity** 

11000 tons

### **Total Investment Value**

4 million OMR



#### IRR 36%

#### Land Availability 20256 SQM



Demand

Analysis

#### France Canada Korea, Republic of Ireland Japan Netherlands United States Spain New Zealand Mexico 20 mn 40 ..... 60 mm 80 mm 100 mm 120 mn 140 mn 160 mm 180 mm Export in \$

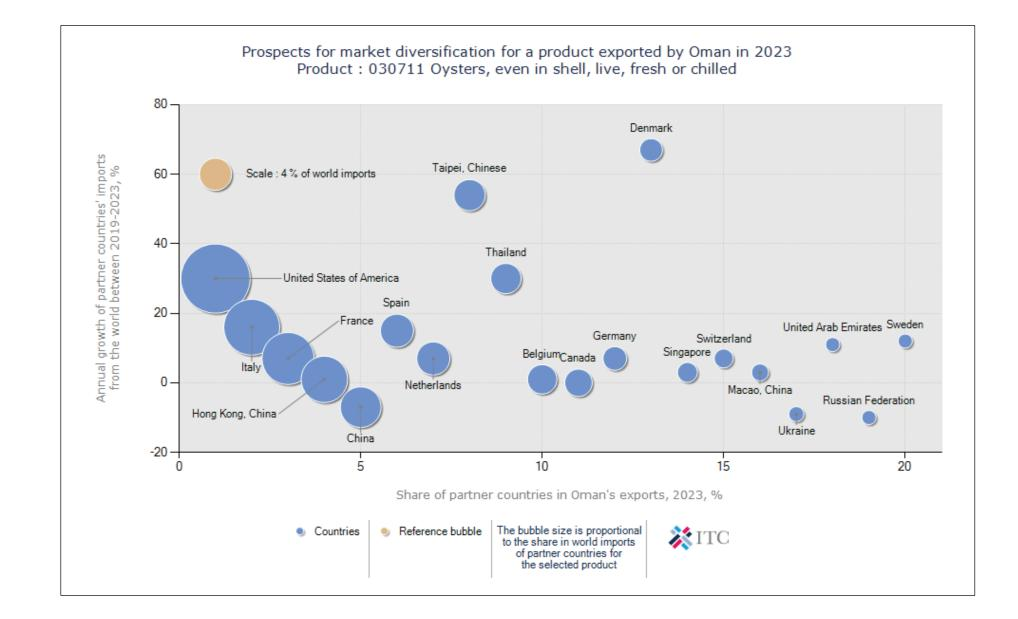
#### Key findings

The suppliers with greatest potential to export 0307Xa Oysters to World are France, Canada and Korea, Republic of. France shows the largest absolute difference between potential and actual exports in value terms, leaving room to realize additional exports worth \$72 mn.



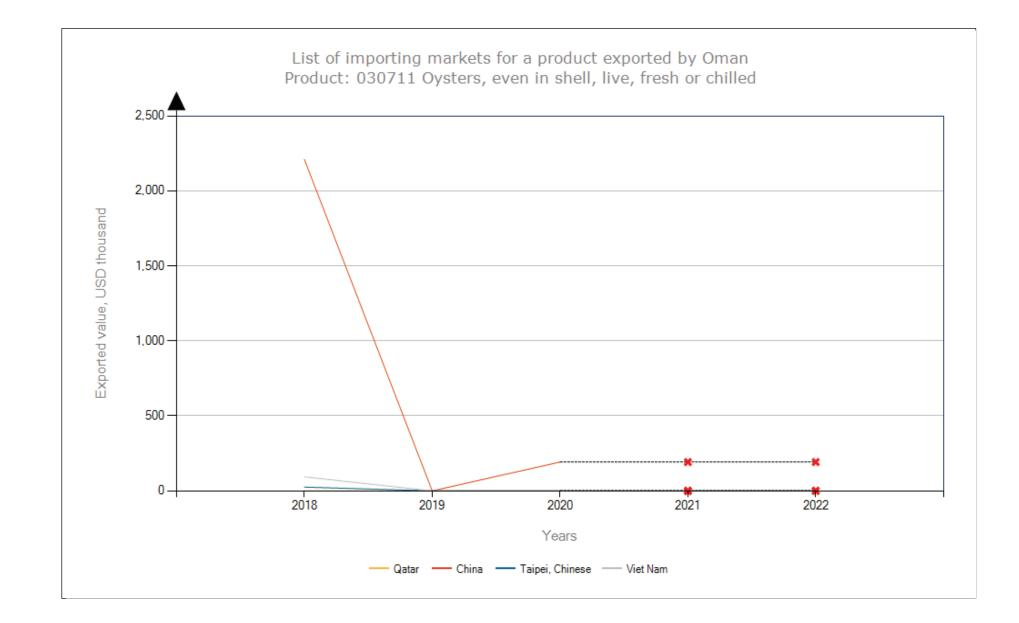


### Demand Analysis





### Demand Analysis





### **Stakeholder's interaction and incentives**

Sultanate of Omanسلطنة عُمانوزارة التجارة والصناعة وترويج الدستثمارMinistry of Commerce, Industry & Investment Promotion







ر مرد المعاد المعاد

語言







### **Contact Us** +968 8000 0222

Info@investoman.om